TEACHER OUTLINE:



# SUSTAINABLE FISHING & CATCHES

# OVERVIEW

Sustainable fishing is fishing that maintains fish stocks and the environment where fish live. <u>Overfishing</u> happens when too many fish are taken and a fish stock begins to decline. Fisheries found to be sustainable can be sold with the <u>Marine Stewardship Council</u> <u>blue fish tick label.</u>

These activities explore in more depth the meaning of a sustainable catch and sustainable fishing. Learners also investigate the MSC principles used to assess fisheries as sustainable, with particular focus on Principle One requiring fishing companies to demonstrate a sustainable catch.

See slide set Sustainable fishing and sustainable catch.

### FOCUS QUESTIONS

- What is sustainable fishing?
- What do we mean by a 'sustainable catch'?

## LEARNING OBJECTIVES

• Describe the idea of 'sustainable fishing' and a catch of fish that is a 'sustainable catch'

### LOCATION

Indoors

### DURATION

45+ minutes

### **LEAE**

Level 3-5+

### CURRICULUM

Science, Social Science, Geography, Tikanga-ā-iwi. Pūtaiao, Hauora

**Key competencies:** Thinking; Managing Self; Relating to others

### NEXT STEPS

- Scientists & the Maximum Sustainable Yield
- Fisheries Science Aotearoa
- Well managed fisheries
- Environmental impacts of fishing

Prior learning:

- Overfishing
- Sustainable fishing





1

# MATERIALS

- Sustainable fishing and sustainable catch slide set
- Video clips on <u>'Overfishing'</u> and <u>'Sustainable Fishing'</u>
- This Teacher Outline
- Copies of Sustainable Fishing Concept Cards (one per group) (page 6)
- Scissors
- Internet access for film clips and <u>Kahoot</u>
- Brainstorm template (slide 16) (answers are on slide 17)
- Fill in the gaps (Cloze) activity (slide 18)
- Copies of Sustainable Fish Stock Worksheet
- Paper and something to write with

# PROCEDURE

- 1. WATCH the short film "<u>What is the MSC and why is certified seafood important</u>" [1:29] (slide 9). Discuss why it might be important to know where your kai moana comes from.
- 2. BRAINSTORM (use prior knowledge chart) what we already know of sustainable fishing (slide 10)
- 3. DISCUSS how this topic relates to me! Do I catch and eat fish? Do I know where the fish that I eat come from? Have these fish been caught sustainably? (slide 11).
- 4. DISCUSS the meaning of the terms sustainable catch and sustainable fishing (slide 11) and the standards the MSC uses to assess whether fisheries are sustainable or not! (slide 12).
- 5. INVITE a grandparent or kaumātua to visit & talk about how fishing has changed over time and what sustainability measures have been used locally over time to ensure sustainable fishing (Teacher notes slide 11).
- 6. WATCH the parts of the video clips on <u>'Overfishing'</u> and <u>'Sustainable Fishing'</u> (see slide 13 for links) (Each video is approx. 3 minutes).
- 7. What did you learn? Use the sustainable fishing concept cards (page 6) (NZC Level 3+) to MATCH the correct word to fill the correct gap OR give each learner <u>one</u> card and they have to find the fellow learner who has the match. Have learners write three sentences using as many of the new words as possible OR have them create their own vocab list and write their own definitions to each word.
- 8. Complete the QUIZ on <u>Kahoot</u> (MSC Sustainable Fishing Concepts). Put a timer on the activity to make it more fun!





- 9. DISCUSS how fisheries must meet three principles if they wish to be Marine Stewardship Council certified; the focus of this topic is principle 1 (topics 4 and 5 look at principles 2 & 3).
- 10. WATCH a short film about the three principles [0:52] (slide 14).
- 11. WATCH the video clip <u>Sustainable Fish Stocks</u> [2:34] (slide 15).
- 12. READ, in pairs the reading provided as part of Sustainable Fish Stocks Worksheet (NZC Level 4+) and complete the questions on the worksheet (answers are provided at end of worksheet).
- 13. Use this information to complete the brainstorm chart (slide 16) (answers are on slide 17).
- 14. In pairs complete the cloze activity (slide 18).
- 15. DISCUSS any new words or concepts that are not fully understood.
- 16. INVESTIGATE and deepen the inquiry:
  - i. What do you think about sustainable fishing and the idea of a sustainable catch?
  - ii. Explain the difference between terms sustainable fishing (includes care of entire ecosystem) and sustainable catch (catching a sustainable number of fish so that fishing can continue indefinitely).
  - iii. How do you think attitudes to sustainable fishing have changed over time? Why should we even worry about sustainable fishing?
  - iv. Who's responsibility do you think it is to ensure that fishing is sustainable?
  - v. What would it be like if all fisheries were overfished and unsustainable?
  - vi. What would it be like if all fishing was sustainable?
- 17. REFLECT: What have we learnt? What more would we like to learn? How could we find this information?

# KEY WORDS

Overfishing	Ecosystem
Bycatch	Maximum Sustainable Yield
Food web	Scientists
Sustainable catch	Science
Sustainable fishing	Reproduce



MARINE STEWARDSHIP COUNCIL © 2020











# CURRICULUM LINKS

#### Nature of Science (Level 3-5)

- Understanding about science
- Investigating in science
- Communicating in Science
- Participating and Contributing

#### Living World (Level 3-5)

Ecology

#### Science (Level 6+)

- Participating and Contributing
- Ecology

#### Social Science (Level 3-5)

- Understand how people make decisions about access to and use of resources (Level 3)
- Understand how exploration and innovation create opportunities and challenges for people, places and environments (Level 4)
- Understand how people's management of resources impacts on environmental and social sustainability (Level 5)

#### Geography (Level 6, 7, 8)

Relevant achievement standards related to:

- Geographic research
- Geographic issue of a global scale
- New Zealand contemporary issue
- Geographic concept: Sustainability

#### Tikanga-ā-iwi (Level 3-5)

- Kotahi tonu te matua o te tangata Māori, ko Ranginui e tū nei, ko Papa-tū-ā-nuku e takoto nei. Place and Environment
- E tama, e hine, tangata i ākona ki te whare, tū ana ki te marae, tau ana. The Changing World









• *E kore e ngaoko te rākau ki te tīkina i te pūtake whakangaoko ai engari, me tiki ki te matamata*. The Economic World

#### <u> Pūtaiao</u>

• The Natural World: The Biological Environment: Investigate the effect of human actions, and natural processes, on an Aotearoa ecosystem (Level 6)

#### <u>Hauora</u>

• Place and Environment: Explain how exploration presents opportunities and challenges for people, places, and environments (Level 4)

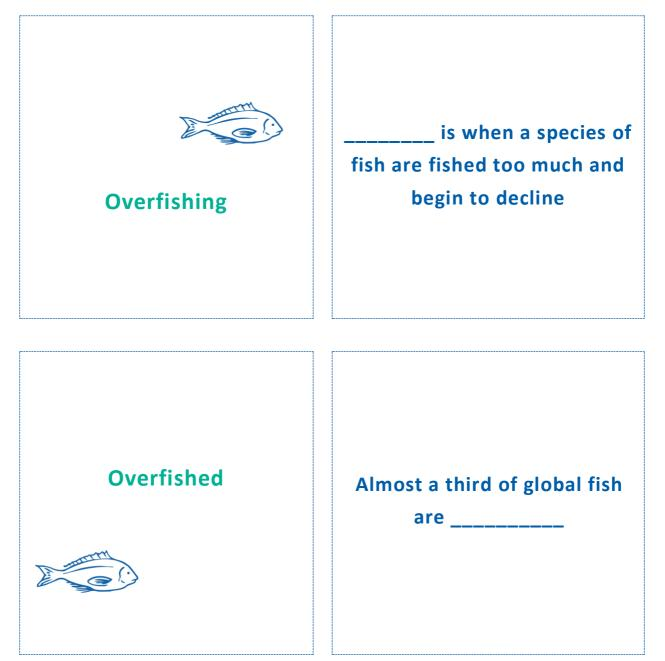
# EXTENDING

- 1. ACT it out! Allocate each group one concept card and have them act it out. Other groups watch and try and guess which concept they are acting. Give them a role ... You are a fisherperson.. You are a fish.. You are a fish seller.. You are a fish consumer...
- 2. CREATE your own set of cards using <u>Quizlet</u>.
- 3. RESEARCH the facts or concepts presented on one card further and present back to the class as a presentation, scientific poster, role play or online presentation using <u>Piktochart</u> or similar.





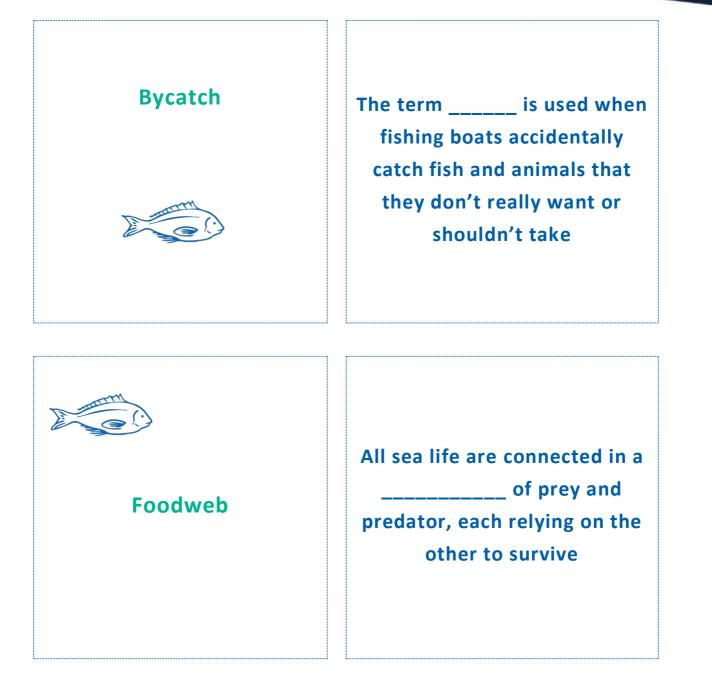
# SUSTAINABLE FISHING CONCEPT CARDS







7









Reproduce

Sustainable fishing is fishing in a responsible way making sure fish numbers do not drop below levels where they cannot \_\_\_\_\_ and grow faster than they are caught



fishing also means making sure that fishing does not damage sea life and sea environments









Ecosystem [or wider environment] Information useful in determining if fishing is sustainable includes knowing the role of a fish in its \_\_\_\_\_\_ and when the fish will be most plentiful.

Maximum Sustainable Yield



The \_\_\_\_\_ is scientific calculation that tells fishers how many fish they can catch without over fishing.

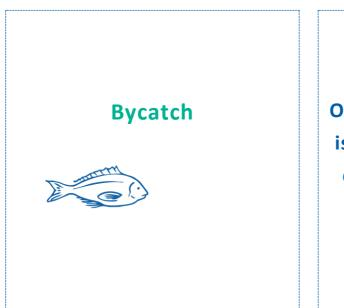






### Maximum Sustainable Yield

To calcuate the \_\_\_\_\_\_ fishers work with scientists to understand how a fishery population grows and shrinks over time. And how this is controlled by births, deaths, migrations in & out of fishery.



One way to reduce \_\_\_\_\_\_ is finding a time and place to catch only the fish that you want.










Bycatch [accidental catch] can be reduced in some fisheries by using bright coloured flags on fishing lines to scare \_\_\_\_\_\_away



In other fisheries bycatch [accidental catch] has been reduced by using specially designed \_\_\_\_\_\_ that ensure smaller fish and sea creatures can escape





